

Future of Mobility

Low Carbon Vehicle Partnership

Presentation by Christoph Domke & Natasha Patel

12 July 2018



The rise in UK's transport emissions needs to be reversed





increase in UK transport emissions despite overall decline of 18% in GHG emissions in 2012-2016⁽¹⁾



Petrol & Diesel Ban in 2040

End on the sale of petrol and diesel cars and vans to be implemented by 2040⁽⁴⁾



Lives cut short annually across the UK as a result of air pollution, with the elderly, children and medically ill at highest risk⁽²⁾



ULEV of at least 50% by 2030

Ambition with as much as 70% of new car sales to be ULEV by 2030; and up to 40% of new LCVs⁽⁵⁾



of road transport emissions from passenger cars; 30% from medium and heavy goods vehicles



Industrial strategy to become a leader in zero emission vehicle development and manufacture



reduction needed in surface transport and residential sectors in order to meet the UK's 5th carbon budget⁽³⁾

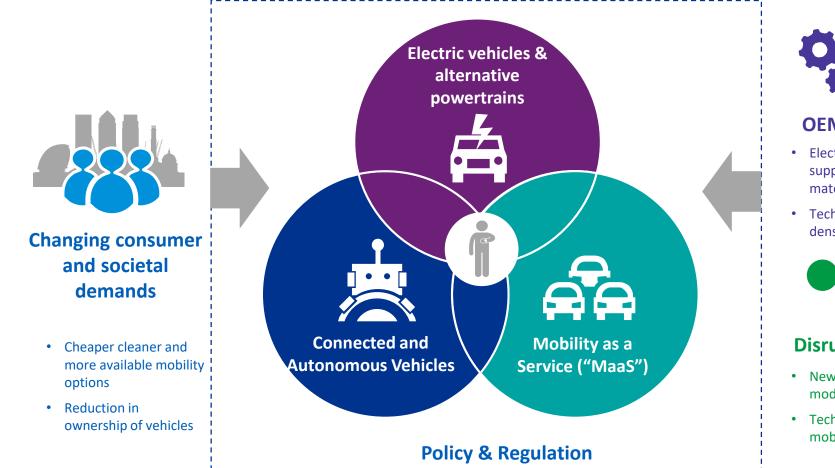
> 2050 net zero emissions

Government wants "almost every car and van" to be zero emission⁽⁵⁾

Source(s): (1) European Environmental Agency (2) Improving Air Quality, House of Commons, 4th Report of Environment, Food, and Rural Affairs Committee (3) National Statistics: UK Department for BEIS (3) Carbon Brief spring budget 2017 (4) Department of Transport; Gov.uk (5) Road to Zero, HM Government



Three main disruptive forces will fundamentally transform how people and goods move in the future





- Electric drivetrains and supply chains (new materials)
- Technology and battery density increases



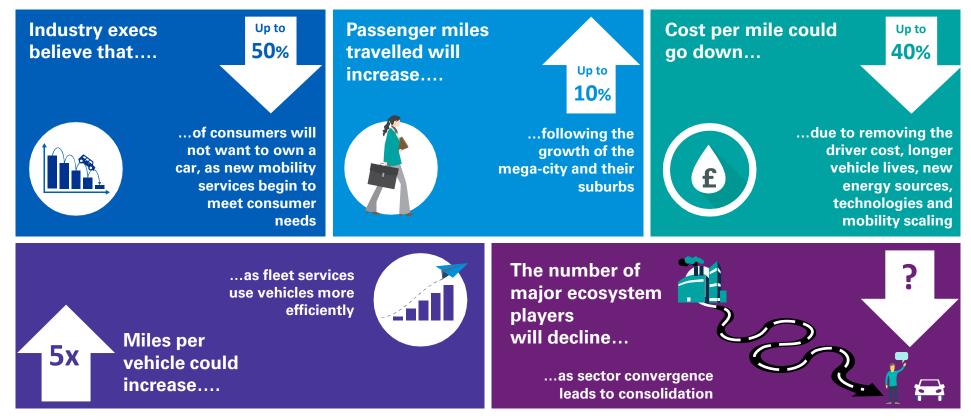
Disruptive start ups

- New challenger business models
- Technology powered mobility solutions



Mobility [🖈 🖧 🛱 🏚 🚖 🖋] 2030

Mobility is one of the most interconnected global mega-trends and will have far reaching implications across sectors



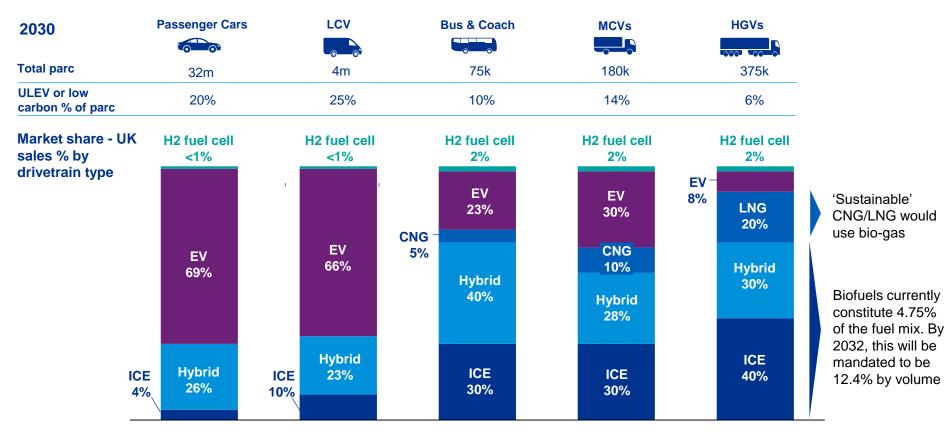
Mobility represents a £50-100bn opportunity for the UK economy alone^(a), and will have far-reaching implications across sectors

Note: (a) Estimated annual boost to UK GDP by 2030 from CAVs. Includes value of consumers' time freed up during travel, value of more efficient journeys contributing to productivity and the value to UK industry from new revenue streams Source(s): Department for Transport, KPMG Global Auto Executive Survey 2017, KPMG UK Mobility 2030 analysis, SMMT Connected and Autonomous Vehicles 2015





By 2030, electrification will dominate in lighter vehicles, with a plural fuel mix for medium/heavy vehicles



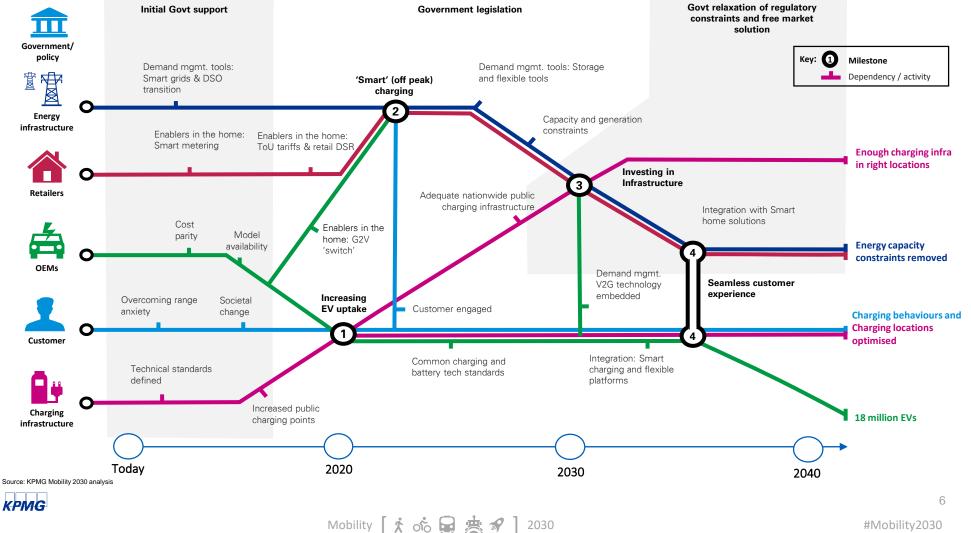
Notes: (1) Commercial vehicle classes defined by weight as: 3.5t (LCV); 3.5t-16t (Bus); 3.5t-16t (MCV); >16t (HGV); >40t (Gigaliner)

(2) Hybrid is non plug-in electric hybrid. (2) H2 Fuel Cells convert H2 to electricity in the vehicle. (3) EVs include BEVs and PHEVs only. (4) ICE include all vehicles using either petrofuels or biofuels.

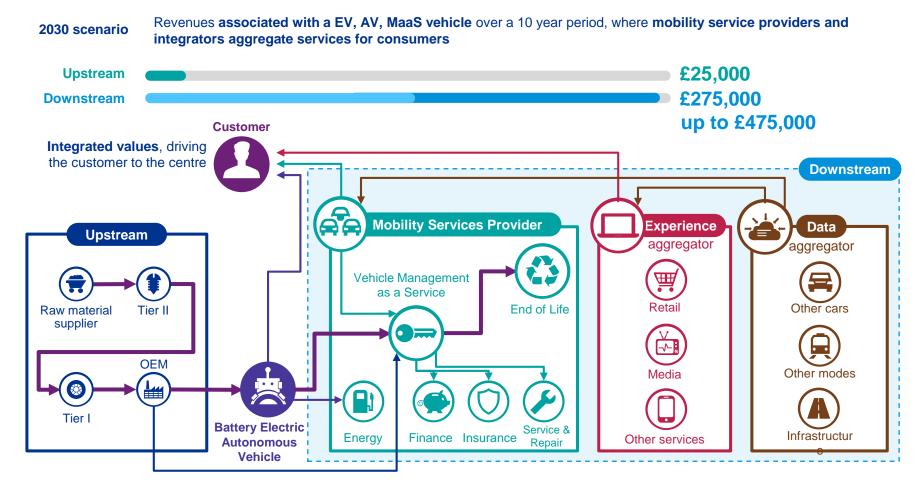
Source(s): (1) National Statistics: UK Department for BEIS (2) KPMG Mobility 2030 analysis (3) International Council on Clean Transport (4) SMMT (5) ACEA (6) TfL



Achieving the 2040 EV vision will be complex and will require convergence and collaboration across the Ecosystem



The value derived in 2030 will be weighted towards the downstream with aggregators providing seamless services



Source: KPMG UK Mobility 2030 analysis



Three key implications to reflect on...

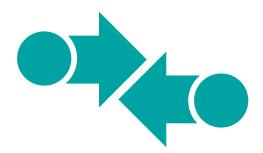
Explosion in value and investment activity (across all parts of the value chain) New business model concepts are emerging...



...frequently requiring new collaboration and partnerships









8



Thank you



Christoph Domke Director Mobility 2030

KPMG LLP 15 Canada Square London, UK E14 5GL

M: +44 (0) 7557 179 843 E: Christoph.Domke@KPMG.co.uk



Natasha Patel Associate Director Mobility 2030

KPMG LLP 15 Canada Square London, UK E14 5GL

M: +44 (0) 7824 605 340 E: Natasha.Patel@KPMG.co.uk

